Victorian (VIC) respondents - Selected charts

Figure 1 breaks down the main conditions, illnesses or disabilities of person(s) being cared for by respondents to the 2020 National Carer Survey living in Victoria.

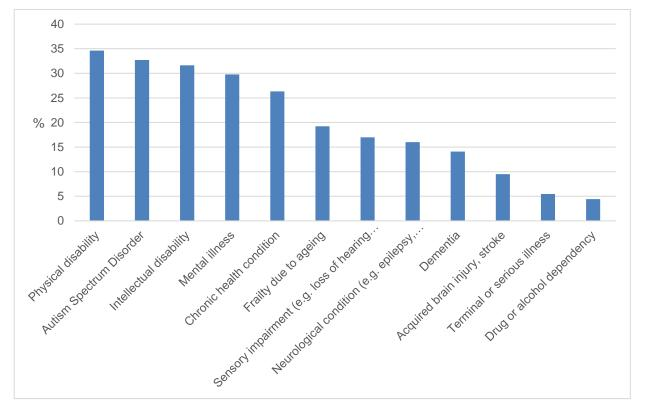




Figure 2 identifies the most common relationship between respondents to the 2020 National Carer Survey living in Victoria and the person(s) they care for.

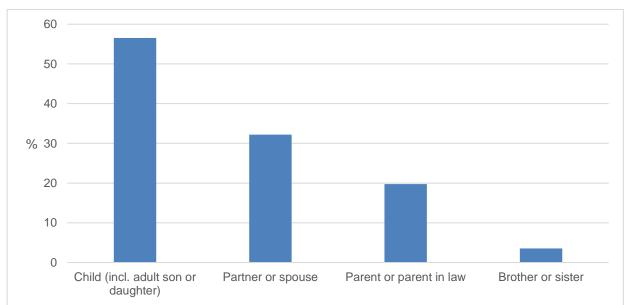


Figure 2. Relationships with person(s) being cared for

Figure 3 reports on carers' experiences with aged care services being accessed by or for the persons(s) they care for, with a focus on carer inclusion and support.

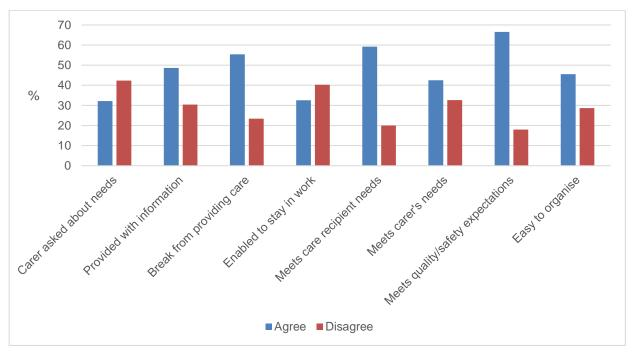




Figure 4 reflects how common a range of key challenges were among carers accessing aged care services with or on behalf of the person(s) they care for.

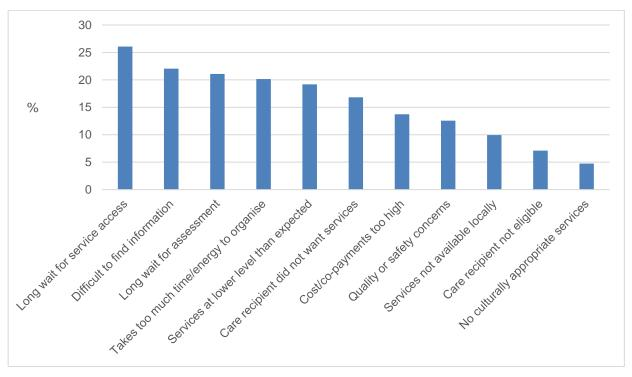


Figure 4: Challenges with accessing aged care services

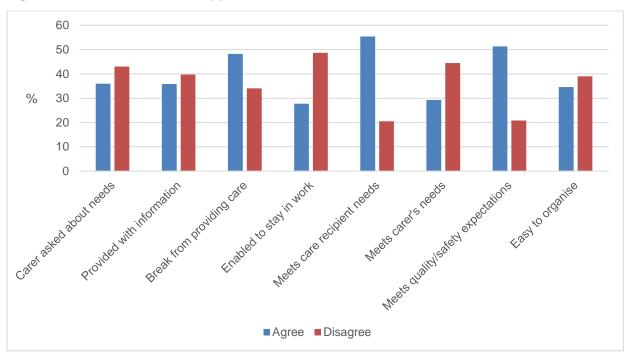


Figure 5 reports on carers' experiences with the NDIS, with a focus on carer inclusion and support.



Figure 6 reflects how common a range of key challenges were among carers accessing disability services with or on behalf of the person(s) they care for.

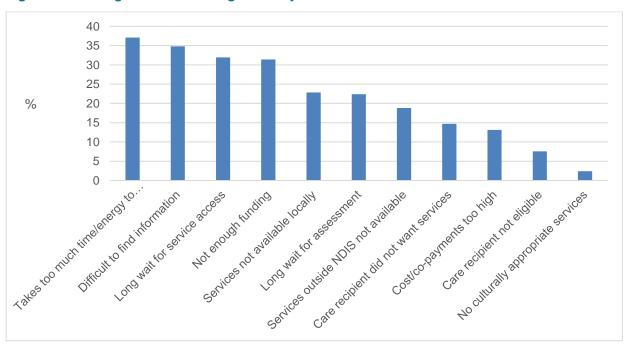


Figure 6: Challenges with accessing disability services

Figure 7 reports on carers' experiences with mental health services being accessed by or for the persons(s) they care for, with a focus on carer inclusion and support.

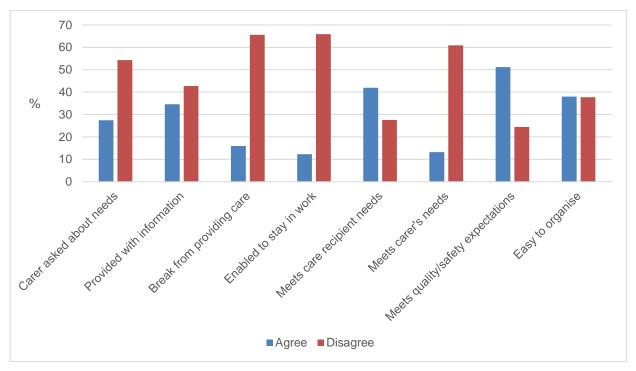


Figure 7: Carer inclusion and support in mental health services

Figure 8 reflects how common a range of key challenges were among carers accessing mental health services with or on behalf of the person(s) they care for.

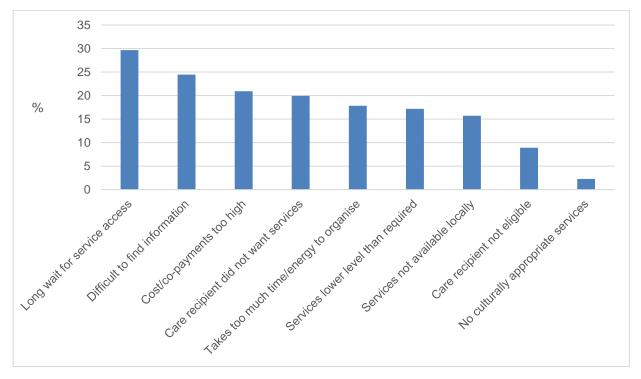


Figure 8: Challenges with accessing mental health services

Figure 9 examines the extent of carer inclusion and support when carers accompany the person(s) they care for to a general practitioner (GP) or family doctor.

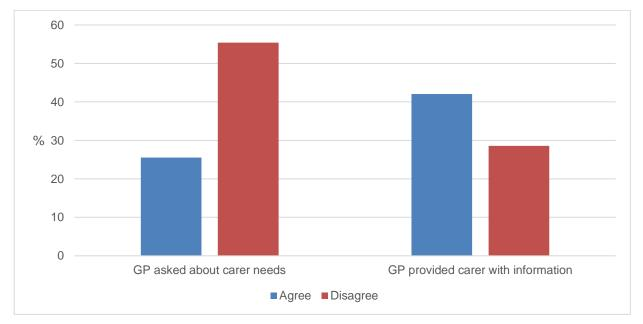
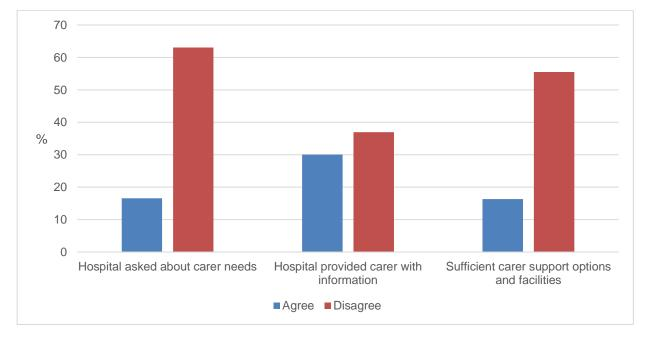




Figure 10 examines the extent of carer inclusion and support when carers accompany the person(s) they care for to a hospital or community health service.





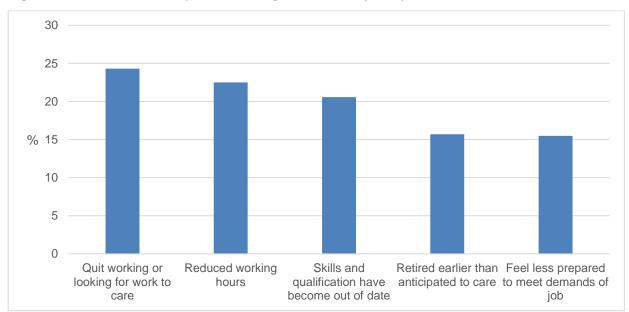


Figure 11 identifies the five most common impacts on career trajectory reported by carers in Victoria.

